

CREDIT OPINION

11 April 2025

Update



RATINGS

EVN AG

Domicile	Maria Enzersdorf, Austria
Long Term Rating	A1
Туре	Senior Unsecured - Dom Curr
Outlook	Stable

Please see the <u>ratings section</u> at the end of this report for more information. The ratings and outlook shown reflect information as of the publication date.

Contacts

Jan Jurgensen +49.698.67902.154 AVP-Analyst

jan.jurgensen@moodys.com

Chingunee +49.69.70730.826

Chimedbat

Lead Ratings Associate

chingunee.chimedbat@moodys.com

Andrew Blease +33.1.5330.3372 Associate Managing Director

andrew.blease@moodys.com

CLIENT SERVICES

Americas 1-212-553-1653 Asia Pacific 852-3551-3077 81-3-5408-4100 Japan 44-20-7772-5454 **FMFA**

EVN AG

Update to credit analysis

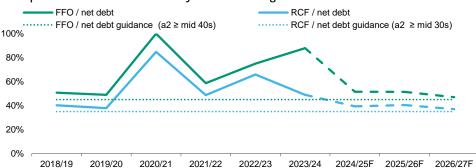
Summary

EVN AG's (A1 stable) credit profile is supported by its high degree of regulated earnings around half of the group's EBITDA comes from regulated domestic network activities, with very low business risk, and other non-regulated but relatively low-risk utility activities in Lower Austria; its strong competitive position in its core market of Lower Austria, a market characterised by high customer loyalty; its strong financial profile, with its funds from operations (FFO)/net debt averaging 80% in the last three fiscal years, underpinned by its continued prudent financial policy; and its majority ownership by the State of Lower Austria (Aa1 stable), as required by legislation, resulting in a one-notch uplift to EVN's A1 rating for potential support.

EVN's credit quality is constrained by its significant portion of earnings from activities with increased business risk, particularly its operations in South East Europe (SEE) (typically accounting for around 20-25% of group EBITDA) and its international projects division (material parts of that business are intended to be sold); and its overall small scale compared with similarly rated peers.

Exhibit 1

We expect EVN to remain comfortably within its ratio guidance



All data based on adjusted financial data, which follow our Financial Statement Adjustments in the Analysis of Nonfinancial Corporations methodology.

EVN AG's financial year ends on 30 September and '2024' refers to the period ended 30 September 2024. Moody's forecasts are Moody's opinion and do not represent the views of the issuer.

Sources: Moody's Financial Metrics™ and Moody's Ratings forecasts

Credit strengths

- » Around half of the group's earnings are derived from activities with very low (distribution networks in Lower Austria) or relatively low (select multi-utility activities primarily) business risk, which generate stable and predictable cash flow
- » Strong competitive position in the core market of Lower Austria
- » Continued prudent financial policy
- » Majority ownership by the State of Lower Austria, which provides one notch of uplift to the final rating

Credit challenges

- » Significant portion of earnings derived from activities with high business risk, particularly its operations in SEE (typically accounting for around 20% of group EBITDA) and international projects
- » Significant investment programme, although focused on the regulated and stable business in Lower Austria (primarily distribution networks, onshore wind and water) and supported by a prudent financial policy

Rating outlook

The stable outlook on EVN's ratings reflects our expectation that EVN will maintain its FFO/net debt at least in the mid-40s and retained cash flow (RCF)/net debt at least in the mid-30s (both in percentage terms) without an increase in business risk.

Factors that could lead to upgrade

» EVN's upwards rating potential is constrained by its business risk concentration driven by the company's small size relative to its European utility peers that we rate; its dependence on prevailing market conditions in its core market of Lower Austria, with Austria accounting for 65%-75% of group EBITDA in recent years; and the fact that a significant portion of group EBITDA is derived from activities carrying a high business risk profile.

Factors that could lead to downgrade

Sources: Moody's Financial Metrics™ and Moody's Ratings forecasts

- » Downward rating pressure could develop if EVN fails to maintain our ratio guidance of FFO/net debt and RCF/net debt in the mid-40s and mid-30s (both in percentage terms), respectively.
- » Downward rating pressure could also arise if there was a significant deterioration in EVN's business risk, for example, as a result of a change in investment strategy; the operating environment of its high risk activities in SEE and the international projects business; or the composition and size of the international projects business (material parts of that business are intended to be sold).

Key indicators

Exhibit 2 **EVN AG**

	2020	2021	2022	2023	2024	Moody's 12-18 month forward view
(CFO Pre-W/C) / Net Debt	48.9%	100.0%	58.7%	75.0%	87.9%	52% - 57%
RCF / Net Debt	37.8%	84.8%	48.7%	65.9%	65.3%	43% - 45%
(FFO + Interest Expense) / Interest Expense	10.7x	13.2x	17.6x	18.6x	17.2x	14x - 18x

All data based on adjusted financial data, which follow our Financial Statement Adjustments in the Analysis of Nonfinancial Corporations methodology. EVN AG's financial year ends on 30 September and '2024' refers to the period ended 30 September 2024. Moody's forecasts are Moody's opinion and do not represent the views of the issuer.

This publication does not announce a credit rating action. For any credit ratings referenced in this publication, please see the issuer/deal page on https://ratings.moodys.com for the most updated credit rating action information and rating history.

Profile

EVN AG is a multi-utility company with a primary focus on the State of Lower Austria, where the company typically generates around half of its revenue and 65%-75% of its EBITDA. EVN is the second-largest electric utility company in Austria, with its energy activities (comprising electricity generation, distribution and supply; gas distribution and supply; and district heat generation and supply) accounting for around 90% of its revenue.

Exhibit 3
EVN's EBITDA breakdown by business segment

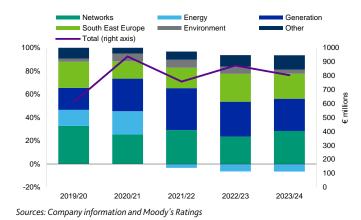
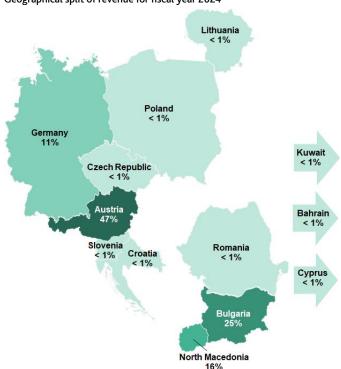


Exhibit 4
Most of EVN's revenue is realised in Austria
Geographical split of revenue for fiscal year 2024



Sources: Company information and Moody's Ratings

Exhibit 5
EVN's reporting segments and associated activities

3

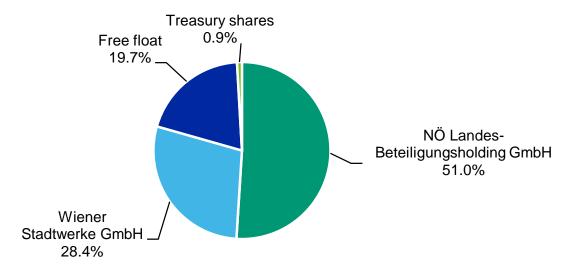
Business area	Reporting segments	Activities
Energy business	Generation	Electricity generation from thermal sources and renewable energies at Austrian and international locations
	Energy	Procurement of electricity and primary energy carriers, trading and sale of electricity and natural gas to end customers and on wholesale markets as well as heat generation and sale
	Networks	Operation of regional electricity and natural gas networks as well as cable TV and telecommunications networks
	South East Europe	Operation of electricity networks and electricity sales to end customers in Bulgaria and North Macedonia, heat generation and sale in Bulgaria, electricity generation in North Macedonia, construction and operation of natural gas networks in Croatia, energy trading throughout the entire region
Environmental services business	Environment	Water supply and wastewater disposal in Austria, as well as an international project business constructing, financing and/or operating plants for drinking water supplies, waste treatment and thermal waste utilisation
Other business activities	All Other Segments	Strategic and other investments, corporate services

Within "All Other Segments", EVN's main holdings comprise a 12.63% stake in Austria's largest generator Verbund AG (A2 stable), a 73.63% stake in Burgenland Holding AG (with a 49.00% shareholding in the regional electric and gas utility Burgenland Energie AG) and a 50.03% stake in the Austrian gas storage company RAG Austria AG.

Source: Company information

EVN's main shareholders are the State of Lower Austria (51.0% ownership) and Wiener Stadtwerke GmbH (28.4% stake), with the remainder in free float (19.7%) and treasury shares (0.9%). As of April 2025, EVN had a market capitalisation of around €3.7 billion.

Exhibit 6
State of Lower Austria is EVN's majority shareholder, in accordance with the Austrian federal and provincial constitutional law Shareholder structure as of 30 September 2024



NÖ Landes-Beteiligungsholding GmbH is a company owned by the State of Lower Austria (NÖ Holding GmbH is the sole owner of NÖ Landes-Beteiligungsholding GmbH. The State of Lower Austria solely owns NÖ Holding GmbH.).

Source: Company information

Detailed credit considerations

Low business risk in domestic network activities, underpinned by a developed regulatory regime

EVN's regulated electricity and gas distribution networks in Lower Austria are the largest contributors to the group's EBITDA, accounting for around 25-30% in recent years. These monopolistic activities are governed by a well-defined and stable regulatory regime — ex-ante incentive-based regulation has existed for more than 10 years in distribution (since 2006 and 2008 for electricity and gas, respectively) — and thus generate stable and predictable cash flow.

Allowed returns have diminished, but impact is manageable because of strong operational performance and continued asset base growth EVN benefits from cash flow visibility into its distribution operations following regulatory determinations by the Austrian energy regulator (E-Control) for the 2023-27 (gas) and 2024-28 (electricity) regulatory periods.

Austria entered a new regulatory period for gas distribution from 2023 to 2027 and saw allowed returns cut to 3.72% (from 4.88%) on the existing regulated asset base (RAB). Whereas, the WACC applied on new RAB, which is updated yearly, was 4.88%, 6.33% and 6.24% for new RAB as of 2023, 2024 and 2025, respectively. This change in WACC applied to new RAB was largely expected (reflecting a low interest rate environment in previous years, and E-Control using the five-year trailing average of the 10-year government bond to set the risk-free rate).

Starting January of 2024, a new regulatory period for electricity distribution has also started and will run through the end of 2028. Although the allowed returns for this period have been cut to 4.16% (from 4.88%) on the existing RAB, similar to gas assets, the returns for new RAB have been raised to 6.33% (from 5.20%). This reflects the more recent increases in the interest rates. The general productivity factor for electricity distribution networks has been lowered to 0.4% and is in line with gas distribution.

EBITDA for EVN's network business in Austria was down by 4% in the first quarter of the current fiscal year 2025 (ending 30 September 2025), mainly reflecting the increase in cost for materials and personnel expense despite the increase in tariff and distributed volumes. EVN has guided higher EBIT for the networks segment for the 2025 fiscal year which reflects higher investments into networks and

increased WACC on new RAB balanced by higher depreciation. EVN does not carry any volume risks and, thus, any changes in volumes distributed will be fully recovered with a two-year lag.

Despite the cut in allowed returns for electricity and gas distribution on existing assets, we expect EVN's networks business to demonstrate stable to growing returns over the next three years. This reflects:

- » the incremental income from earning a higher allowed return on its existing assets than the average Austrian Distribution System Operator (DSO) for this period. This is because E-Control has determined that EVN has above-average efficiency, particularly in its gas operations
- » the increased returns on newly built assets for both gas and electricity networks
- » our expectation of outperformance against regulatory cost allowances in this period (0.40% for gas and for electricity, with EVN keeping 100% of any gains)
- » EVN's significant capital spending programme, primarily in electricity (principally associated with smart meters, construction and expansion of transformer stations, and expansion of 110 kilovolt power lines), which will result in growth in distribution RAB of well above 10% per annum over the next few years, offsetting some of the reduction in EBITDA (from increased regulatory return and regulatory depreciation)

Exhibit 7

Summary of regulatory framework for EVN's Austrian distribution networks

	Electricity (2024-28)	Gas (2023-27)	Commen
Regulatory authority	E-Control	E-Control	
Regulatory period start	01-Jan-24	01-Jan-23	
Regulatory period end	31-Dec-28	31-Dec-27	Adjustment of WACC and cost efficiency parameters
Duration of regulatory period	5 years	5 years	
Regulatory method	Revenue cap	Revenue cap	
Regulated Asset Base	Annually adjusted	Annually adjusted	Annual investments are added to the RAB in the following year
WACC (pre-tax, nominal)	- New RAB 6.33% (2024),	- New RAB 4.88% (2023),	Set for length of regulatory period
	6.24% (2025)	6.33% (2024),	Higher WACC for existing RAB of DSOs with above average
	- Existing RAB of DSO with	6.24% (2025)	efficiency (such as EVN/Netz NÖ)
	average efficiency: 4.16%	- Existing RAB of DSO with	
		average efficiency 3.72%	
Cost efficiency: general	0.40%	0.40%	Gains from cost reductions remain with the company during
productivity factor			the regulatory period
Cost efficiency: company specific factor	0% (100%) - 2.931% (80%)	0% (100%) - 2.931% (80%)	Efficiency values shown in parentheses
Inflation	Annual adjustment	Annual adjustment	Network operator price index which consists of consumer price index and wage increase index

Sources: E-Control and Moody's Ratings

Strong competitive position in Lower Austria

EVN's strong competitive position in Lower Austria is reflected in its supply market shares of 72% in electricity and 36% in natural gas in the region. These markets are characterised by high customer loyalty, with annual churn rates in the region averaging around 3.8% in electricity and 6.3% in gas over the last five years. After in fiscal 2022/23, the supply business suffered substantially from increased procurement costs, which drove negative earnings for EVN KG's (overall energy division reported 2022/23 EBITDA: € -63.6 million), this segment continued to incur losses in fiscal 2023/24. This was mainly due to significantly warmer temperatures and changes in market dynamics such as growing competition and implementation of own PV equipment by customers. The company expects earnings from this segment to turn positive by end of fiscal 2024/25. However, despite an anticipated recovery, we expect this segment's earnings could remain somewhat muted over the next one to two years.

6

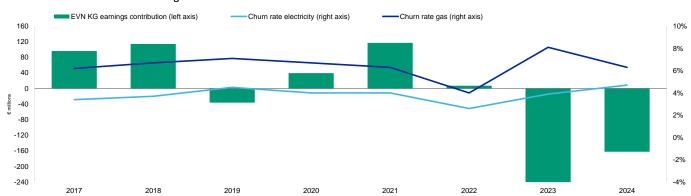


Exhibit 8

Negative earnings continue into fiscal year 2024, expected to return to positive next year Churn rates in Lower Austria and earnings contribution from EVN KG

If a customer changes tariff but retains the supplier, it still counts as customer switching and is, therefore, included in the churn statistics. EVN KG is a supplier of electricity and natural gas for household customers in Lower Austria. Its earnings contribution reflects the share of results from equity-accounted investees with an operational nature and is as of the year ending 30 September (EVN's reporting year-end), rather than 31 December, for churn rates.

Sources: Company information, E-Control and Moody's Ratings

Lower Austria accounts for around 16% of the national GDP, which is the third-highest contribution after Vienna and Upper Austria, and its per capita GDP is below the Austrian average. The regional economy is highly dependent on services. Corporate services, public services, retailing and tourism comprise a significant share of the regional economy, but Lower Austria also has a substantial industrial base, with companies operating in the chemical, food and beverages, steel, automobile, textile, electronics and paper sectors (see the latest State of Lower Austria credit opinion, published in July 2024, for more information).

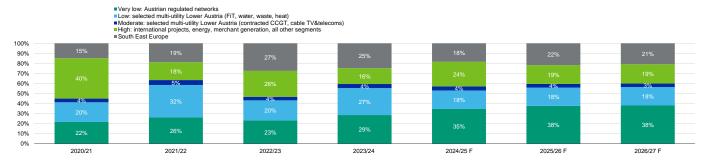
Significant cash flow contributions from other multi-utility activities in Lower Austria

Further earnings stability is derived from other multi-utility activities in Lower Austria, which have either relatively low (power generation from subsidised renewables [onshore wind for EVN]; heat; water and waste) or moderate (cable TV and telecoms) business risk. We estimate that these activities will collectively account for around 20% of group EBITDA over the next two years. Accredited existing wind projects are covered by support schemes for 13-20 years; drinking and wastewater is quasi-monopolistic but not regulated; thermal waste utilisation is underpinned by long-term contracts with municipalities; and district heating is not regulated, but the risks mainly relate to prices of substitute sources of heat.

During fiscal 2023/24, the generation segment's EBITDA decreased to €257 million, down 14% from the previous year due to lower power prices, moderated by increased electricity volumes generated, especially from renewable energy sources. In the first quarter of FY2024/25, the sustained downward trend in power prices lowered EBITDA by 17% to €58 millions compared to the same period last year. Due to the company's hedging approach, power price trends only feed into earnings with a delay and thus we expect Generation earnings over the coming 12-18 months, to normalize at levels lower than those seen in 2023/24.

In March 2025, the Austrian profit levy on power generation companies has been extended by five more years until the end of 2030. The thresholds have been tightened to €90/MWh for old plants and €100/MWh for new plants, down from €120/MWh previously with any profits above these levels are taxed at 95%. For eligible investments in renewable energy and energy efficiency, a deduction of up to €72 per MWh can still be provided, but only up to a maximum of 75% of the acquisition and production costs. Given the much lower level of power prices currently and considering the company's investment into renewable energy sources technology, we do not expect EVN's earnings to be materially exposed to these levies.

Exhibit 9
Other multi-utility activities in Lower Austria account for a significant portion of group EBITDA, but business risk varies by activity Moody's-estimated breakdown of group EBITDA by business risk profile



All data based on adjusted financial data, which follow our Financial Statement Adjustments in the Analysis of Nonfinancial Corporations methodology EVN AC's financial year ends on 30 September and '2024' refers to the period ended 30 September 2024. Moody's forecasts are Moody's opinion and do not represent the views of the issuer.

Sources: Moody's Financial Metrics™ and Moody's Ratings forecasts

Credit quality constrained by the significant portion of earnings coming from activities with high business risk

EVN generates around 40% of group EBITDA from activities that have increased business risk. Although the company has taken measures to reduce risks in recent years and has demonstrated a track record of managing them, it still faces high risks because of the size of these operations compared with the group.

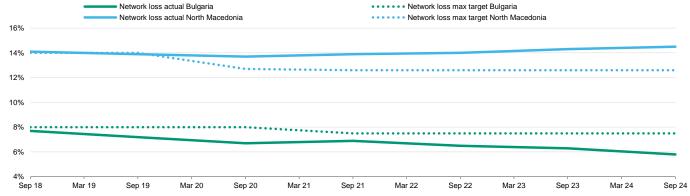
Operations in SEE

Operations in SEE typically account for around 20% of group EBITDA, with most of this division's earnings coming from Bulgaria and North Macedonia. EVN's investment programme in the region is focused on reducing network losses because this is a key driver of the division's performance. The regulators in these countries left targets for network losses unchanged in the most recent regulatory determination (summer 2024), and EVN is performing in line with these allowances following continual improvements in operational efficiency in Bulgaria, but is still higher than target in North Macedonia.

In fiscal 2023/24 the segment's EBITDA decreased to €198.8 million from €239.4 million a year prior. This was namely because of lower power prices and lower tariffs applicable in Bulgaria, that offset the overcompensation for network loss cost coverage in the previous year, in accordance with the regulation. Over the coming few years, we expect earnings from this segment to demonstrate flat- to low-single-digit growth.

Exhibit 10

Electricity network losses now below regulatory maximum target in Bulgaria following continual improvements in operating efficiency in recent years



Sources: Company information and Moody's Ratings

International projects

EVN's German subsidiary, WTE, has undertaken more than 120 international projects and projects are primarily in the area of water and wastewater services. Projects remain concentrated in Central and South Eastern Europe, although there is an expansion in the Gulf states, as reflected in a contract award for a wastewater project in Bahrain in fiscal 2018 and a contract award for a wastewater treatment plant and sewage infrastructure project in Kuwait in fiscal 2020.

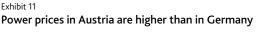
Although both projects, particularly the Kuwait project, are very large compared with previous projects undertaken by the group, the group has a track record of delivering projects on budget and on time, including these types of projects. We also assess the country risk, although high, as lower than in some other jurisdictions that EVN has previously undertaken projects in.

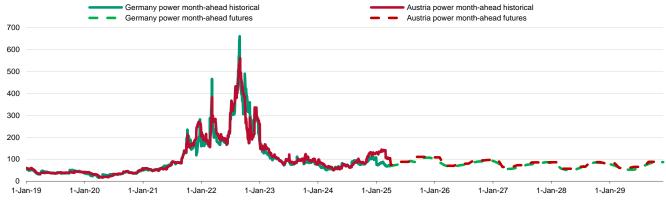
In September 2023, EVN has announced a structured bidder process to divest its international project business, which would allow the company to focus on its core business in the energy sector. However, in April 2024 the company terminated the process as all the bidders have either withdrawn or have been disqualified from the process. In December 2024 the company then announced that it has reached an agreement on key terms of a potential sale of material parts of the international project business to STRABAG SE for a purchase price of €100 million. The proposed transaction is subject to an agreement on binding transaction documents and receipt of all necessary approvals. If successful, EVN's business risk profile would improve, but we do not expect a material effect on EVN's overall earnings.

Commodity prices

Since the separation of the Austrian-German electricity price zone on 1 October 2018, Austrian power prices have traded at a premium. Following the steep rise in gas, CO2 and electricity prices, the price premium has widened. EVN's unsubsidised hydro generation in Austria is exposed to volatility in electricity prices (by around €1 million per €1/MWh movement in power prices). On the other hand, its remaining thermal generation (470 MW) has been contracted by the national electricity transmission system operator (TSO; APG, owned by Verbund AG) to provide grid stability services.

All of the other gas-fired power plants in Austria operated by EVN have been deactivated and conserved since 1 October 2018. As of September 2021, EVN announced the full exit from coal-fired power generation following the sale of its 49% investment in the Walsum 10 power plant.





Sources: FactSet and Moody's Ratings

Strong financial metrics underpinned by continued prudent financial policy

In fiscal 2023/24, EVN's FFO stood at €938 million (Moody's adjusted), only slightly below the 2022/23 record level of €990 million, a development mainly driven by the fallback in wholesale power prices that translate into EVN's earnings with a delay, due to their hedging policy. The high FFO level, together with a substantial working capital cash inflow¹ allowed for positive Free Cash Flow generation, despite (1) a €203 million dividend payment in fiscal 2023/24, that included a €0.62 per share special dividend payment and (2) €752 million of capex. Consequently, EVN's FFO net debt for fiscal 2023/24 improved to 87.9% from 75% the year before.

Going forward, we expect EVN's FFO net debt to normalize from the exceptionally strong levels seen over the past few years, closer towards our guidance for the current rating. This is due to (1) lower expected FFO generation from the lower power price environment and (2) negative Free Cash Flow of around €150-250 million combined over fiscal 2024/25 till 2026/27, due to the implementation of EVN's ambitious growth capex programme.

EVN has guided to gross capital spending of €900 million per annum up to 2030, an increase from the previous guidance range of €700-€900 million per annum. Around 75% of its capital spending will be directed to its core market of Lower Austria and a signification portion of its spending will be focused on distribution networks, renewable generation and drinking water.

We expect the group to retain a strong financial profile because of its continued growth investment focus on regulated and stable activities in Lower Austria (primarily in distribution grids, subsidised onshore wind and drinking water), and modest dividend levels (around 40% of its net income over the medium term). This expectation is supported by EVN's prudent financial policy: Although the company has widened its target leverage range of Net Debt/FFO to 1.5x-2.5x from 1.5x-2.0x in October 2024, the company remains committed to maintaining a FFO/Net Debt of more than 50% and maintaining a solid A rating and adhere to a modest payout ratio of up to 40%.

EVN's financial policies are prudent and underpin the current rating. The company's track record and adherence to conservative financial policies are reflected in its strong governance scoring under our ESG framework.

One-notch rating uplift from government shareholding

EVN's A1 ratings incorporate a one-notch uplift from its standalone credit quality or Baseline Credit Assessment (BCA) of a2. EVN is 51% owned by the State of Lower Austria, via the holding company NÖ Landes-Beteiligungsholding GmbH. There is moderate dependence between the State of Lower Austria and the company, reflecting the fact that EVN generates most of its earnings in Lower Austria, a trend that is likely to continue because of the company's focus on domestic regulated and stable businesses. EVN's A1 rating factors in our expectation of moderate support from the State of Lower Austria, reflecting EVN's stable ownership structure, supported by the requirement under federal and provincial constitutional law that a minimum 51% stake in the company must be owned by the State of Lower Austria; and the economic importance of EVN as the main supplier of utility services in Lower Austria.

ESG considerations

EVN AG's ESG credit impact score is CIS-2

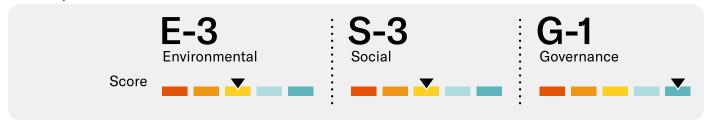
Exhibit 12
ESG credit impact score



Source: Moody's Ratings

EVN's **CIS-2** reflects moderately negative exposure to environmental and social risks, mitigated by the positive influence of governance considerations, and our expectation that its shareholders would provide support to the company if this were to become necessary.

Exhibit 13 ESG issuer profile scores



Source: Moody's Ratings

Environmental

EVN's **E-3** score reflects its exposure to hedging risk from the sale of natural gas and electricity, with electricity sale volumes c.6.1 times higher than electricity produced by its generation business and the volatility of hydro and wind generation which accounted for 84% of generation output in the last twelve months ending 30 September 2024. EVN's physical assets have a moderately negative risk of damage from floods.

Social

10

EVN's **S-3** score reflects the exposure of its regulated activities in Austria and South East Europe, which accounted for 58% of earnings in the 2024 fiscal year, to the risk that public concern over environmental, social or affordability issues could lead to adverse regulatory or political intervention.

Governance

EVN's **G-1** score reflects its prudent financial policy which has enabled EVN to deleverage significantly in recent years. This largely mitigates the independence of EVN's board, assessed as weak, in view of the State of Lower Austria owning 51% of EVN's shares.

ESG Issuer Profile Scores and Credit Impact Scores for the rated entity/transaction are available on Moodys.com. In order to view the latest scores, please click here to go to the landing page for the entity/transaction on MDC and view the ESG Scores section.

Liquidity analysis

EVN has excellent multiyear liquidity. EVN's liquidity was supported by cash and cash equivalents of €62.8 million as of December 2024; and access to a €500 million undrawn revolving credit facility without financial covenants, maturing in April 2029. A further liquidity buffer is provided by an additional €315 million worth of bilateral credit facilities. Apart from €115 million current loans and borrowings at end of December 2024, EVN has limited debt falling due over the next four years.

Methodology and scorecard

Our assessment of EVN is based on our rating methodologies for Unregulated Utilities and Unregulated Power Companies under which EVN is rated under the unregulated utilities segment; and Government-Related Issuers, because of EVN's 51% ownership by the State of Lower Austria. Accordingly, and based on our estimate of moderate support in case of financial distress, the A1 rating for EVN factors in one notch of uplift from the group's standalone credit quality or BCA of a2.

Exhibit 14
Rating factors
EVN AG

11

Unregulated Utilities and Unregulated Power Companies Industry	Curre LTM 12/3		Moody's 12-18 Month Forward View As of April 2025		
Factor 1 : Scale (10%)	Measure	Score	Measure	Score	
a) Scale (USD Billion)	Baa	Baa	Baa	Baa	
Factor 2 : Business Profile (40%)					
a) Market Diversification	Baa	Baa	Baa	Baa	
b) Hedging and Integration Impact on Cash Flow Predictability	Baa	Baa	Baa	Baa	
c) Market Framework & Positioning	Ba	Ва	Ва	Ва	
d) Capital Requirements and Operational Performance	Ва	Ва	Ва	Ва	
e) Business Mix Impact on Cash Flow Predictability	Aa	Aa	Aa	Aa	
Factor 3 : Financial Policy (10%)	·				
a) Financial Policy	A	A	A	Α	
Factor 4 : Leverage and Coverage (40%)	.	-			
a) (CFO Pre-W/C + Interest) / Interest (3 Year Avg)	17.2x	Aa	14x - 18x	Aa	
b) (CFO Pre-W/C) / Net Debt (3 Year Avg)	67.0%	Aa	52% - 57%	Α	
c) RCF / Net Debt (3 Year Avg)	54.8%	Aa	43% - 45%	Α	
Rating:	•				
a) Scorecard-Indicated Outcome		A2		А3	
Government-Related Issuer				Factor	
a) Baseline Credit Assessment				a2	
b) Government Local Currency Rating	 -	<u></u> .		Aa1	
c) Default Dependence				Moderate	
d) Support				Moderate	
e) Actual Rating Assigned	<u> </u>			A1	

All data based on adjusted financial data, which follow our Financial Statement Adjustments in the Analysis of Nonfinancial Corporations methodology. LTM = Last 12 months. Moody's forecasts are Moody's opinion and do not represent the views of the issuer.

Sources: Moody's Financial MetricsTM and Moody's Ratings forecasts

Appendix

Exhibit 15

Peer comparison

EVN AG

		EVN AG		v	ERBUND AG		EnBW Energie	Baden-Wuertteml	berg AG		EWE AG	
		A1 Stable			A2 Stable		Baa1 Stable		Baa1 Stable			
	FY	FY	FY	FY	FY	LTM	FY	FY	LTM	FY	FY	LTM
(in € millions)	Sep-22	Sep-23	Sep-24	Dec-22	Dec-23	Sep-24	Dec-22	Dec-23	Sep-24	Dec-22	Dec-23	Jun-24
Revenue	4,062	3,769	3,257	10,346	10,450	6,497	56,003	44,431	36,548	8,605	10,005	8,922
EBITDA	710	992	933	3,178	4,647	3,745	3,877	6,058	4,421	1,489	360	1,221
Total Assets	12,431	10,996	10,914	19,150	19,477	18,834	69,504	64,719	63,441	20,360	15,789	14,306
Total Debt	1,762	1,704	1,384	3,939	2,554	2,964	22,227	26,593	27,539	4,465	3,902	3,498
Net Debt	1,194	1,319	1,067	3,530	1,590	2,234	11,456	12,411	16,543	2,787	3,372	2,950
FFO / Net Debt	58.7%	75.0%	87.9%	46.3%	102.2%	41.5%	27.7%	49.6%	25.9%	43.5%	39.3%	28.5%
RCF / Net Debt	48.7%	65.9%	65.3%	32.7%	4.5%	-45.5%	24.0%	46.1%	21.9%	37.4%	37.2%	17.3%
(FFO + Interest Expense) / Interest Expense	17.6x	18.6x	17.2x	21.0x	15.6x	13.7x	5.0x	7.2x	5.1x	9.1x	9.6x	7.6x
Debt / Book Capitalization	17.3%	19.0%	15.6%	30.0%	16.9%	19.9%	59.8%	59.7%	58.0%	44.6%	45.3%	40.1%

All data based on adjusted financial data, which follow our Financial Statement Adjustments in the Analysis of Nonfinancial Corporations methodology. LTM = Last 12 months. Source: Moody's Financial Metrics™

Exhibit 16 Moody's-adjusted net debt reconciliation EVN AG

(in € millions)	2020	2021	2022	2023	2024
As reported debt	1,233.3	1,097.5	1,590.1	1,526.8	1,192.6
Pensions	260.5	239.2	172.0	177.0	191.5
Non-Standard Adjustments	51.5	-	-	-	-
Moody's adjusted debt	1,545.3	1,336.7	1,762.1	1,703.8	1,384.1
Cash & Cash Equivalents	(540.4)	(596.0)	(568.5)	(384.8)	(317.2)
Moody's adjusted net debt	1,004.9	740.7	1,193.6	1,319.0	1,066.9

All data based on adjusted financial data, which follow our Financial Statement Adjustments in the Analysis of Nonfinancial Corporations methodology. EVN AG's financial year ends on 30 September, and '2024' refers to the period ended 30 September 2024. Source: Moody's Financial Metrics™

Exhibit 17
Moody's-adjusted FFO reconciliation
EVN AG

12

(in € millions)	2020	2021	2022	2023	2024
As reported funds from operations (FFO)	458.6	724.0	718.5	1,041.5	939.6
Alignment FFO	(9.0)	17.0	(22.0)	42.0	5.0
Non-Standard Public Adjustments	42.0	0.0	4.0	(94.0)	(7.0)
Moody's-adjusted funds from operations (FFO)	492.0	741.0	701.0	990.0	938.0

All data based on adjusted financial data, which follow our Financial Statement Adjustments in the Analysis of Nonfinancial Corporations methodology. EVN AC's financial year ends on 30 September, and '2024' refers to the period ended 30 September 2024. Source: Moody's Financial Metrics™

Exhibit 18
Overview on selected historical Moody's-adjusted financial data
EVN AG

(in € millions)	2020	2021	2022	2023	2024
INCOME STATEMENT					
Revenue	2,107.5	2,394.9	4,062.2	3,768.7	3,256.6
EBITDA	574.0	691.6	709.6	991.7	932.8
EBIT	323.0	415.6	444.9	709.5	642.9
Interest Expense	50.9	60.9	42.1	56.2	57.8
Net income	211.3	316.6	285.8	527.5	490.0
BALANCE SHEET					
Net Property Plant and Equipment	3,703.4	3,692.2	3,880.4	4,285.7	4,662.6
Total Assets	8,365.7	11,139.8	12,430.5	10,996.0	10,913.6
Total Debt	1,545.3	1,336.7	1,762.1	1,703.8	1,384.1
Cash & Cash Equivalents	540.4	596.0	568.5	384.8	317.2
Net Debt	1,004.9	740.7	1,193.6	1,319.0	1,066.9
Total Liabilities	4,135.1	4,858.7	5,382.7	4,830.5	4,498.7
CASH FLOW					
Funds from Operations (FFO)	491.7	741.0	700.9	989.8	938.0
Cash Flow From Operations (CFO)	453.9	789.6	151.0	942.4	1,166.7
Dividends	111.6	112.6	119.4	120.4	241.3
Retained Cash Flow (RCF)	380.1	628.4	581.5	869.4	696.7
Capital Expenditures	(312.3)	(345.9)	(488.2)	(588.3)	(659.8)
Free Cash Flow (FCF)	30.0	331.1	(456.6)	233.7	265.6
INTEREST COVERAGE					
(FFO + Interest Expense) / Interest Expense	10.7x	13.2x	17.6x	18.6x	17.2x
LEVERAGE					
FFO / Net Debt	48.9%	100.0%	58.7%	75.0%	87.9%
RCF / Net Debt	37.8%	84.8%	48.7%	65.9%	65.3%
Debt / EBITDA	2.7x	1.9x	2.5x	1.7x	1.5x
Net Debt / EBITDA	2.1x	1.6x	2.0x	1.3x	1.1x

All data based on adjusted financial data, which follow our Financial Statement Adjustments in the Analysis of Nonfinancial Corporations methodology. EVN AG's financial year ends on 30 September, and '2024' refers to the period ended 30 September 2024. Source: Moody's Financial Metrics™

Ratings

Exhibit 19

Category	Moody's Rating
EVN AG	
Outlook	Stable
Senior Unsecured -Dom Curr	A1
Source: Moody's Ratings	

Endnotes

13

 ${\color{blue}1} \hspace{0.1cm} \textbf{From the reduction in the capital commitment for the liquidity settlement with EVN KG and lower receivables from hedging the settlement of the liquidity settlement with EVN KG and lower receivables from hedging the settlement with EVN KG and lower receivables from hedging the settlement with EVN KG and lower receivables from hedging the settlement with EVN KG and lower receivables from hedging the settlement with EVN KG and lower receivables from hedging the settlement with EVN KG and lower receivables from hedging the settlement with EVN KG and lower receivables from hedging the settlement with EVN KG and lower receivables from hedging the settlement with EVN KG and lower receivables from hedging the settlement with EVN KG and lower receivables from hedging the settlement with EVN KG and lower receivables from hedging the settlement with EVN KG and lower receivables from hedging the settlement with EVN KG and lower receivables from the settlement with EVN KG and lower receivables from the settlement with EVN KG and lower receivables from the settlement with EVN KG and lower receivables from the settlement with EVN KG and lower receivables from the settlement with EVN KG and lower receivables from the settlement with EVN KG and lower receivables from the settlement with the settlem$

© 2025 Moody's Corporation, Moody's Investors Service, Inc., Moody's Analytics, Inc. and/or their licensors and affiliates (collectively, "MOODY'S"). All rights reserved. CREDIT RATINGS ISSUED BY MOODY'S CREDIT RATINGS AFFILIATES ARE THEIR CURRENT OPINIONS OF THE RELATIVE FUTURE CREDIT RISK OF ENTITIES, CREDIT COMMITMENTS, OR DEBT OR DEBT-LIKE SECURITIES, AND MATERIALS, PRODUCTS, SERVICES AND INFORMATION PUBLISHED OR OTHERWISE MADE AVAILABLE BY MOODY'S (COLLECTIVELY, "MATERIALS") MAY INCLUDE SUCH CURRENT OPINIONS. MOODY'S DEFINES CREDIT RISK AS THE RISK THAT AN ENTITY MAY NOT MEET ITS CONTRACTUAL FINANCIAL OBLIGATIONS AS THEY COME DUE AND ANY ESTIMATED FINANCIAL LOSS IN THE EVENT OF DEFAULT OR IMPAIRMENT. SEE APPLICABLE MOODY'S RATING SYMBOLS AND DEFINITIONS PUBLICATION FOR INFORMATION ON THE TYPES OF CONTRACTUAL FINANCIAL OBLIGATIONS ADDRESSED BY MOODY'S CREDIT RATINGS. CREDIT RATINGS DO NOT ADDRESS ANY OTHER RISK, INCLUDING BUT NOT LIMITED TO: LIQUIDITY RISK, MARKET VALUE RISK, OR PRICE VOLATILITY. CREDIT RATINGS, NON-CREDIT ASSESSMENTS ("ASSESSMENTS"), AND OTHER OPINIONS INCLUDED IN MOODY'S MATERIALS ARE NOT STATEMENTS OF CURRENT OR HISTORICAL FACT. MOODY'S MATERIALS MAY ALSO INCLUDE QUANTITATIVE MODEL-BASED ESTIMATES OF CREDIT RISK AND RELATED OPINIONS OR COMMENTARY PUBLISHED BY MOODY'S ANALYTICS, INC. AND/OR ITS AFFILIATES. MOODY'S CREDIT RATINGS, ASSESSMENTS, OTHER OPINIONS AND MATERIALS DO NOT CONSTITUTE OR PROVIDE INVESTMENT OR FINANCIAL ADVICE, AND MOODY'S CREDIT RATINGS, ASSESSMENTS, OTHER OPINIONS AND MATERIALS ARE NOT AND DO NOT PROVIDE RECOMMENDATIONS TO PURCHASE, SELL, OR HOLD PARTICULAR SECURITIES. MOODY'S CREDIT RATINGS, ASSESSMENTS, OTHER OPINIONS AND MATERIALS DO NOT COMMENT ON THE SUITABILITY OF AN INVESTMENT FOR ANY PARTICULAR INVESTOR. MOODY'S ISSUES ITS CREDIT RATINGS, ASSESSMENTS AND OTHER OPINIONS AND PUBLISHES OR OTHERWISE MAKES AVAILABLE ITS MATERIALS WITH THE EXPECTATION AND UNDERSTANDING THAT EACH INVESTOR WILL, WITH DUE CARE, MAKE ITS OWN STUDY AND EVALUATION OF EACH SECURITY THAT IS UNDER CONSIDERATION FOR PURCHASE, HOLDING, OR SALE.

MOODY'S CREDIT RATINGS, ASSESSMENTS, OTHER OPINIONS, AND MATERIALS ARE NOT INTENDED FOR USE BY RETAIL INVESTORS AND IT WOULD BE RECKLESS AND INAPPROPRIATE FOR RETAIL INVESTORS TO USE MOODY'S CREDIT RATINGS, ASSESSMENTS, OTHER OPINIONS OR MATERIALS WHEN MAKING AN INVESTMENT DECISION. IF IN DOUBT YOU SHOULD CONTACT YOUR FINANCIAL OR OTHER PROFESSIONAL ADVISER.

ALL INFORMATION CONTAINED HEREIN IS PROTECTED BY LAW, INCLUDING BUT NOT LIMITED TO, COPYRIGHT LAW, AND NONE OF SUCH INFORMATION MAY BE COPIED OR OTHERWISE REPRODUCED, REPACKAGED, FURTHER TRANSMITTED, TRANSFERRED, DISSEMINATED, REDISTRIBUTED OR RESOLD, OR STORED FOR SUBSEQUENT USE FOR ANY SUCH PURPOSE, IN WHOLE OR IN PART, IN ANY FORM OR MANNER OR BY ANY MEANS WHATSOEVER, BY ANY PERSON WITHOUT MOODY'S PRIOR WRITTEN CONSENT. FOR CLARITY, NO INFORMATION CONTAINED HEREIN MAY BE USED TO DEVELOP, IMPROVE, TRAIN OR RETRAIN ANY SOFTWARE PROGRAM OR DATABASE, INCLUDING, BUT NOT LIMITED TO, FOR ANY ARTIFICIAL INTELLIGENCE, MACHINE LEARNING OR NATURAL LANGUAGE PROCESSING SOFTWARE, ALGORITHM, METHODOLOGY AND/OR MODEL.

MOODY'S CREDIT RATINGS, ASSESSMENTS, OTHER OPINIONS AND MATERIALS ARE NOT INTENDED FOR USE BY ANY PERSON AS A BENCHMARK AS THAT TERM IS DEFINED FOR REGULATORY PURPOSES AND MUST NOT BE USED IN ANY WAY THAT COULD RESULT IN THEM BEING CONSIDERED A BENCHMARK.

All information contained herein is obtained by MOODY'S from sources believed by it to be accurate and reliable. Because of the possibility of human or mechanical error as well as other factors, however, all information contained herein is provided "AS IS" without warranty of any kind. MOODY'S adopts all necessary measures so that the information it uses in assigning a credit rating is of sufficient quality and from sources MOODY'S considers to be reliable including, when appropriate, independent third-party sources. However, MOODY'S is not an auditor and cannot in every instance independently verify or validate information received in the credit rating process or in preparing its Materials.

To the extent permitted by law, MOODY'S and its directors, officers, employees, agents, representatives, licensors and suppliers disclaim liability to any person or entity for any indirect, special, consequential, or incidental losses or damages whatsoever arising from or in connection with the information contained herein or the use of or inability to use any such information, even if MOODY'S or any of its directors, officers, employees, agents, representatives, licensors or suppliers is advised in advance of the possibility of such losses or damages, including but not limited to: (a) any loss of present or prospective profits or (b) any loss or damage arising where the relevant financial instrument is not the subject of a particular credit rating assigned by MOODY'S.

To the extent permitted by law, MOODY'S and its directors, officers, employees, agents, representatives, licensors and suppliers disclaim liability for any direct or compensatory losses or damages caused to any person or entity, including but not limited to by any negligence (but excluding fraud, willful misconduct or any other type of liability that, for the avoidance of doubt, by law cannot be excluded) on the part of, or any contingency within or beyond the control of, MOODY'S or any of its directors, officers, employees, agents, representatives, licensors or suppliers, arising from or in connection with the information contained herein or the use of or inability to use any such information.

NO WARRANTY, EXPRESS OR IMPLIED, AS TO THE ACCURACY, TIMELINESS, COMPLETENESS, MERCHANTABILITY OR FITNESS FOR ANY PARTICULAR PURPOSE OF ANY CREDIT RATING, ASSESSMENT, OTHER OPINION OR INFORMATION IS GIVEN OR MADE BY MOODY'S IN ANY FORM OR MANNER WHATSOEVER.

Moody's Investors Service, Inc., a wholly-owned credit rating agency subsidiary of Moody's Corporation ("MCO"), hereby discloses that most issuers of debt securities (including corporate and municipal bonds, debentures, notes and commercial paper) and preferred stock rated by Moody's Investors Service, Inc. have, prior to assignment of any credit rating, agreed to pay Moody's Investors Service, Inc. for credit ratings opinions and services rendered by it. MCO and all MCO entities that issue ratings under the "Moody's Ratings" brand name ("Moody's Ratings"), also maintain policies and procedures to address the independence of Moody's Ratings' credit ratings and credit rating processes. Information regarding crudian affiliations that may exist between directors of MCO and rated entities, and between entities who hold credit ratings from Moody's Investors Service, Inc. and have also publicly reported to the SEC an ownership interest in MCO of more than 5%, is posted annually at ir.moodys.com under the heading "Investor Relations — Corporate Governance — Charter and Governance Documents - Director and Shareholder Affiliation Policy."

Moody's SF Japan K.K., Moody's Local AR Agente de Calificación de Riesgo S.A., Moody's Local BR Agência de Classificação de Risco LTDA, Moody's Local MX S.A. de C.V, I.C.V., Moody's Local PE Clasificadora de Riesgo S.A., and Moody's Local PA Calificadora de Riesgo S.A. (collectively, the "Moody's Non-NRSRO CRAs") are all indirectly wholly-owned credit rating agency subsidiaries of MCO. None of the Moody's Non-NRSRO CRAs is a Nationally Recognized Statistical Rating Organization.

Additional terms for Australia only: Any publication into Australia of this document is pursuant to the Australian Financial Services License of MOODY'S affiliate, Moody's Investors Service Pty Limited ABN 61 003 399 657AFSL 336969 and/or Moody's Analytics Australia Pty Ltd ABN 94 105 136 972 AFSL 383569 (as applicable). This document is intended to be provided only to "wholesale clients" within the meaning of section 761G of the Corporations Act 2001. By continuing to access this document from within Australia, you represent to MOODY'S that you are, or are accessing the document as a representative of, a "wholesale client" and that neither you nor the entity you represent will directly or indirectly disseminate this document or its contents to "retail clients" within the meaning of section 761G of the Corporations Act 2001. MOODY'S credit rating is an opinion as to the creditworthiness of a debt obligation of the issuer, not on the equity securities of the issuer or any form of security that is available to retail investors.

Additional terms for India only: Moody's credit ratings, Assessments, other opinions and Materials are not intended to be and shall not be relied upon or used by any users located in India in relation to securities listed or proposed to be listed on Indian stock exchanges.

Additional terms with respect to Second Party Opinions and Net Zero Assessments (as defined in Moody's Ratings Rating Symbols and Definitions): Please note that neither a Second Party Opinion ("SPO") nor a Net Zero Assessment ("NZA") is a "credit rating". The issuance of SPOs and NZAs is not a regulated activity in many jurisdictions, including Singapore. JAPAN: In Japan, development and provision of SPOs and NZAs fall under the category of "Ancillary Businesses", not "Credit Rating Business", and are not subject to the regulations applicable to "Credit Rating Business" under the Financial Instruments and Exchange Act of Japan and its relevant regulation. PRC: Any SPO: (1) does not constitute a PRC Green Bond Assessment as defined under any relevant PRC laws or regulations; (2) cannot be included in any registration statement, offering circular, prospectus or any other documents submitted to the PRC regulatory authorities or otherwise used to satisfy any PRC regulatory disclosure requirement; and (3) cannot be used within the PRC for any regulatory purpose or for any other purpose which is not permitted under relevant PRC laws or regulations. For the purposes of this disclaimer, "PRC" refers to the mainland of the People's Republic of China, excluding Hong Kong, Macau and Taiwan.

15

REPORT NUMBER

1440705

CLIENT SERVICES

16

 Americas
 1-212-553-1653

 Asia Pacific
 852-3551-3077

 Japan
 81-3-5408-4100

 EMEA
 44-20-7772-5454